



SIMS Parent App – Keeping you up to date with your Child/ren's key school information

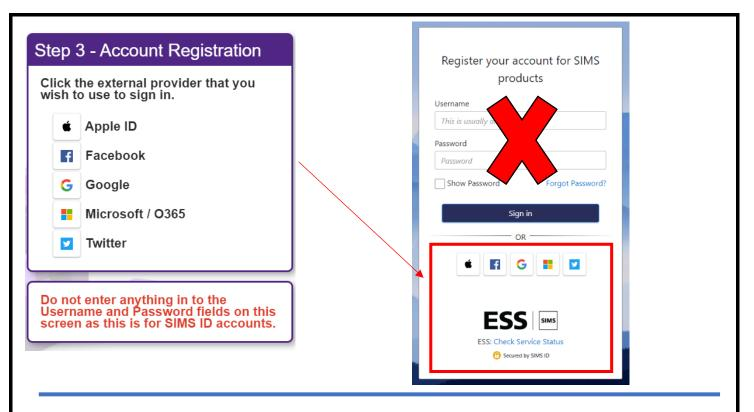
Welcome to our SIMS Parent App – which will help you to keep up to date with important information about your child's school life at East Lane Primary School. You'll find information relating to your child's attendance, timetable, behaviour & achievement and end of term/year school reports, as well as a reminder of key dates and additional secure online links.

If you have more than one child attending at any one of Wembley Multi-Academy Trust's schools, you will only need to set up one account and will see all your children's key details within the one login account.

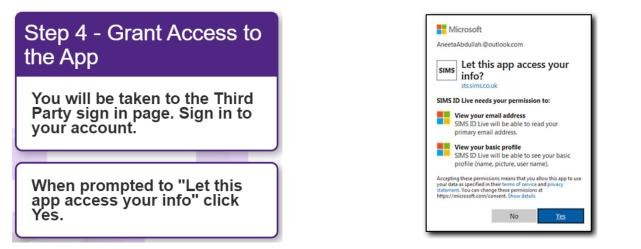
The following steps will guide you through the process so that you can quickly access information.

Step 1 - Check Your Emails	
You will have received an email from the school with the subject	
"[School] invites you to SIMS Parent".	
If you cannot find this email, please check your SPAM/Junk folder.	
Click the Accept Invitation button in the email that you have received.	Accept Invitation
Step 2 - Activate Your Account	
Step 2 - Activate Your Account To activate your account using your External Provider, click the "Register with an External Account" button.	SIMS Activate Your Account So that we can confirm your identity, please enter your email address and personal invitation code.
	Activate Your Account So that we can confirm your identity, please enter your email address and personal
To activate your account using your External Provider, click the "Register with an External Account" button.	Activate Your Account So that we can confirm your identity, please enter your email address and personal invitation code. Username Email address

If you want to register your account using your Apple ID, Facebook, Google, Microsoft/O365 External account please don't enter your email details shown in step 2, above but instead click on the bar 'Register with an External Provider' and then select your chosen external provider icon.



This step may or may not show depending on your phone settings.



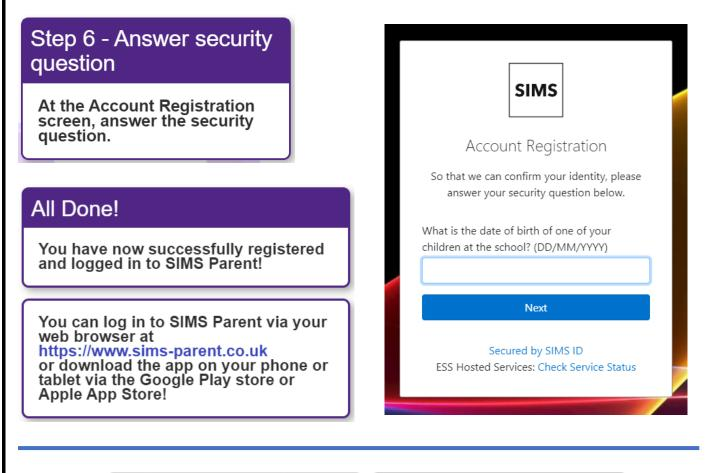
Step 5 - Registration

Your email address and thirdparty provider are displayed so you can confirm you have used the intended credentials. Paste your personal invite code from your invitation email into the Invitation Code field. Click the Register button.

Registration

You will have received a new service invite code from either SIMS or from your school adminis Please enter the code below and tap or click Register.

Name	AneetaAbdullah.@outlook.com
Signed in with	Microsoft
Invitation Code	Н83РҮW7НЈЈ
	Register









SIMS Parent 4+ Education Software Solutions Ltd

#91 in Education ***** 1.2 • 1.7K Ratings Free

Screenshots iPhone iPad

k Das	hboard Me	nu Back	Data Collection	Menu	Back Timetable	Menu	Back		Atten	dance		
Jordan		- 6	Jordan		🁩 Jordan	- 🔝	6	Jordan				
Attendance	Conduct Achievements	4	Student Information	>	Today	205 May 2019	w/c 6th	May 2019				
97 % this term 7 / 7 this versik	O this week Behaviour	*	Addresses	>	English , English Room 3 Mr S Green	09:15 10:15		Mon	Tue	Wed	Thu	
	0 this week	C	Telephones & Emails Pending changes	>	French Language Room 3 Mr M Konchalski	11:35 12:35	AM	0	4	1	~	
Assessment Homework		(0)	Medical Details	>	Biology Science Lab 2.] Mr M Wells	12:35 13:35	1		~	~	~	
	\sim	Q	Cultural Information	>	Mathematics Mathe Room 5 Miss R Hatchett	14:30 15:30	2	-	-	~	-	
Science Progress	pieces set 1 overdue	44	Dietary Needs	>	Tomorrow	pair May Sorry						
	Canada Stationers	Θ	Nationality & Passports	>	Biology Science Lab 2 Mr M Wells	09:15 10:15	3	-	~	~		
	NEW K54 Report	0	Travel No changes	>	Physics Science Lab 2 Mr M Wells	10.15	4	-	~	~	-	
	More reports	~	Parental Consent	>	French	11:35	5	-	~	~	*	I
Data Collection Activities		Conti			Language Room 3 Mr M Konchalski	12:36						
	2	-	Jayne Acton	>	French Language Room 3 Mr M Konchalski	12:36 13:35	PM	0	~	>	1	
			 Finish Changes 		Physical Ed	14:30 15:30	w/c 29th	April 201				